


TECHNICAL DATA SHEET

REFLECTIVE THERMAL INSULATION PRODEX

ALUMINUM FOIL FACER + POLYETHYLENE FOAM + ALUMINUM FOIL FACER + ADHESIVE TAPE

0.19" closed cell polyethylene foam sandwiched between pure aluminum on both sides TAPE INCLUDED.

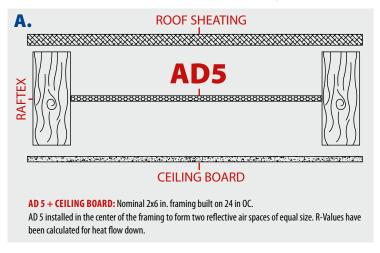


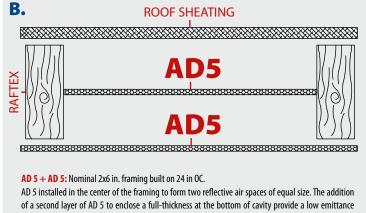
Double sided selfadhesive tape for side overlaps, which helps to decrease installation times and to save money on manpower.



ADS F INSULATION (ALUMINUM FOIL FACER + POLYETHYLENE FOAM + ALUMINUM FOIL FACER + ADHESIVE TAPE) DIMENSIONS AND TOLERANCES OF THE STANDARD PRODUCT		
TECHNICAL CHARACTERISTICS OF THE PRODUCT		
CHARACTERISTICS	VALUE	STANDARD
FOAM CELL STRUCTURE	CLOSED	-
EFECTIVE WIDTH	3.83 FT	-
AVERAGE WEIGHT OF ft ²	0.512 lb/ft²	-
WATER RESISTANCE	WATERPROOF	Dir. UEAtc
WATER VAPOR TRANSMISSION	0.05 perms (gr/ft²*h*in.hg)	ASTM E 96/IRAM 1735
FLAME INDEX	0	ASTM E-84-99
SMOKE DEVELOPMENT	15	ASTM E-84-99
EMITANCE	0.03	ASTM C-1371-98
FUNGI RESISTANCE	NO GROWTH	ASTM C 1338
CORROSIVENESS	PASS	ASTM C-1224
PLIABILITY	NO CRACKING	ASTM C-1224
HUMIDITY RESISTANCE	PASS	ASTM C-1224
BLEEDING AND DELAMINATION	NO BLEEDING / NO DELAMINATION	ASTM C-1258
OPERATING TEMPERATURE	-4 °f / 176 °f	ASTM C-1224
TENSILE STRENGTH AT BREAK (MD)	10.4 LbF/inch	ASTM D -638
R VALUE (Heat Flow Down)	*A: 15.67; B : 21.12 (ft²-h-°F/Btu)	ASTM STP1116
HOLDING POWER (SHEAR ADHESION)	>24 hr/in²	PSTC-7
PEEL ADHESION	56 oz/inch	PSTC-3

→ It is recommended a distance of 1.20 meters to 2.20 meters between supports | → Do not install at soffits when the insulation can be permanently exposed to UV radiation





















exposed surface. R-Values have been calculated for heat down.















